Design & Technology Summer Challenge 2025

During the summer, we'd like you to choose **ONE of the following** creative challenges to help us get to know you!

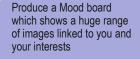
- The theme for this project is **YOU**. It should showcase your interests, achievements, style and personality.
- After completing your chosen task, bring into school to show your teacher when you return
- You can choose whether each task is best presented digitally or on paper
- Look through the examples on this PDF for ideas on how to get started with each task, but please feel free to use your own style and think creatively!



Produce a fact file all about you and your interests and hobbies.

Include lots of information and interesting facts and present it in an interesting way.

Fact file



Mood board

Produce a video which will allow us to get to know you. Think about how this could be edited and presented using apps.

Video

Produce a painting or drawing which is inspired by your individual style or achievements.

Painting/

Drawing

It's all about you!

Choose one of these tasks to complete to the best of your ability and bring into school in September.

You may complete the tasks on paper or digitally, use whatever resources you have at home.

Poem/Rap

Produce a poem or rap which highlights your interests or achievements.

Model

Produce a 3d model inspired by you, your achievements or interests.

You could use card, plasticine, kitchen utensils, recycling etc.

Presentation

Produce a PowerPoint presentation which informs the viewer about you chosen person, make it interesting and visually exciting

Activity

Produce a game or activity which would teach others about you.

This could be a board game, crossword, jigsaw, cake etc.



Fou can either do this digitally or by hand! Make sure you consider:

- A clear and exciting layout
 Clear titles
- ✓ Image
- Clear Facts in your own words!
- At least 8 different facts

EXAMPLES OF MOODBOARDS

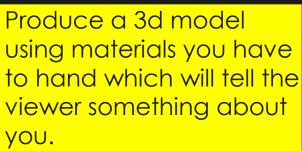
You can either do this digitally or by hand! Make sure you consider:

- A clear and exciting layout
- No Gaps! \checkmark
- At least 15 different images
- A wide variety of images
- Overlapping images

Produce a painting or drawing of something you are interested in o r even a self portrait.



EXAMPLES OF PAINTINGS AND DRAWINGS



TOMATO JUICE

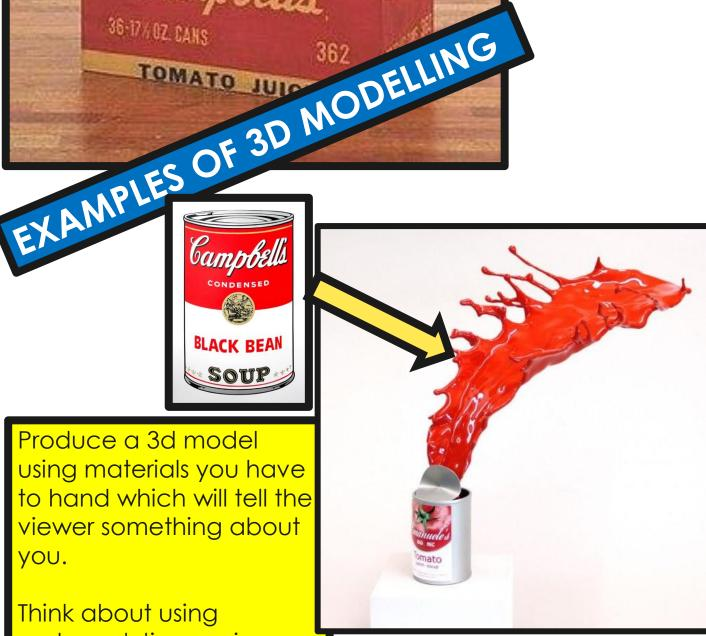
Campbells

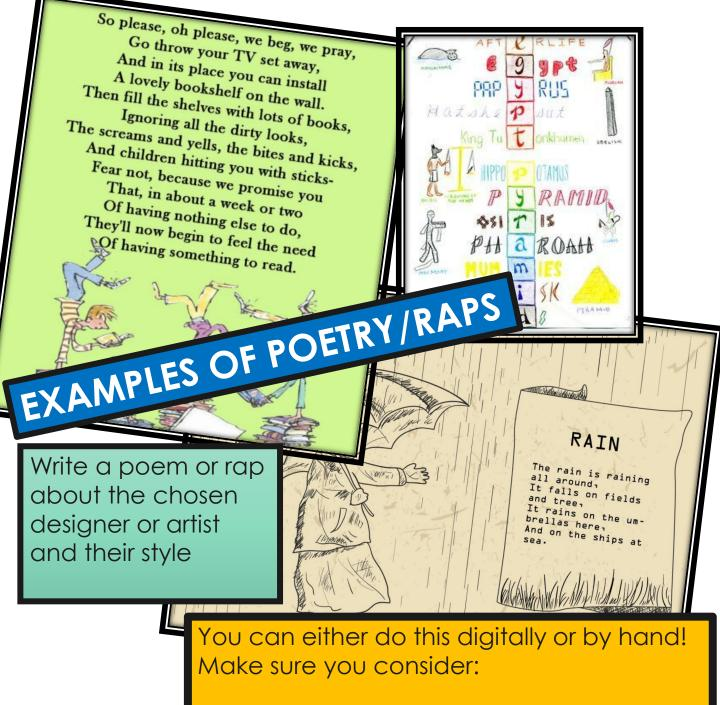
Campbells

BLACK BEAN

Soup

Think about using carboard, tissue, pipe cleaners, recycled materials etc (anything you can find at home)





- ✓ Rhyming
- Different verse structure
- Technical vocabulary if you can
- Perform it if possible
- If written, think about font and presentation
- You could illustrate around the poem to finish off



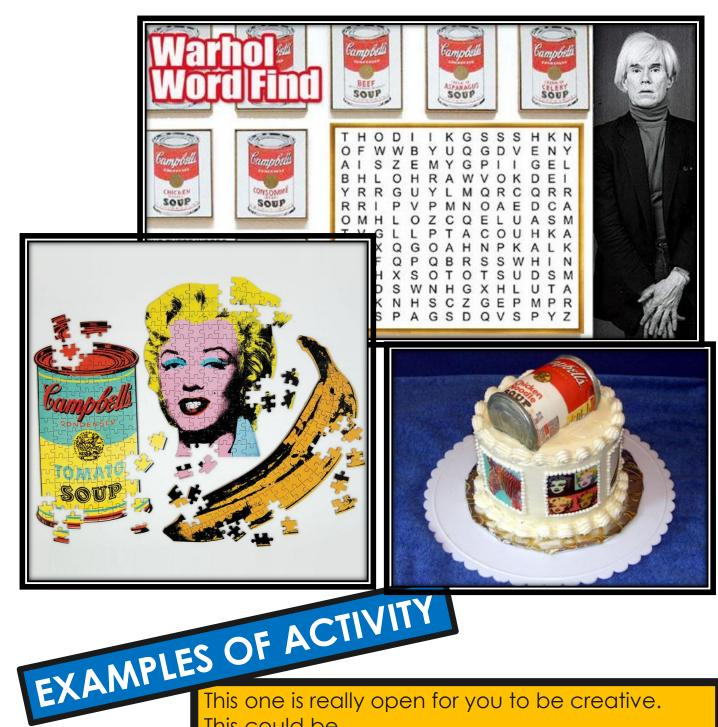
https://youtu.be/DhEyoDCTSDQ

Click this link to see a good example of a video about the Artist – Andy Warhol



You can either do this on a camera, ipad or phone. Make sure you consider:

Being clear with your information
 Make the video exciting
 Think about lighting and background
 Be confident and engaging



This one is really open for you to be creative. This could be...

- \checkmark Jigsaw
- Puzzle
- Cake
- Game
- Photo manipulation
- Quiz
- ...and see what ideas you can come up with

Andy Warhol 1929-1987

Artist Style - Pop Art

Pop entir charged the at world at the late 1950's and 1950's 'They presented many from crycly table and from the common site world provid from. Their manyes many from crycles the late the common site world provide from the site common site of the late pay or integers were a commentary of the problemic of the site of the late pay or integers were a commentary of the problemic of the site of the late pay or integers were a commentary of the problemic of the site of the late pay of the site of the late of the site of the late of the site of the late of the site of the late of the site of the late of the site of the late of the site of the late of the site of the late of th

lebrities of his time. Many of his Pop art images use high contrast colors and aggerated "off register" edges. urtist Technique/Media:

His work and that of other Pop artist used hard edged lines, an impersonal quality using screen printed or painted flat, bright colors, and are unrealistic and not flattering.



Andy Warhol 1929-1987

Themes:

Movie stars & musicians (Monroe, Elvis, Jaeger, Brando, Taylor, Jackso
 Politicians & their wives (Jackie O, Mao, Kennedy)
 Celebrines (Mickey Mouse, Ali, Self Portraits,)
 Commercial products (Campbell's Soup, Brillo)
 second.







Contraction of a consense of a formation of a consense of a formation of a consense of a formation of a formati

Andy Wiehol Marytys 1992 Seree Print Sandwines Tait color, Screen print Difference: Dark collises, lack of detail Art Planers: Dark collises, lack of detail Space - Ballow Darks Microbiology







Andy Warhol 1928-1987

Artist Intent

Created works based on starn, politicians, minnah, catastrophes, American icons, and famous a Warhol tried to creach us all with everyday images Warhol's work is colorful and has a mass produced screen printed look. He evakes a mood of up commercialism Warhol's work resinds us that art can be seen in all that we view everyday.

Artist Materials Artylic puints Screen printing Mass produced printing techniques





You can either do this digitally or on paper! The presentation should be...

- At least 6 slides
- Eye-catching
- In you own words (no copying and pasting)
- Informative
- Interesting
- Include visuals